Allenwood Biodiversity Action Plan 2021-25

















LEADER is funded by the Irish Government through the Department of Rural and Community Development

Plan produced by:



Dr Fíona Mac Gowan, Consultant Ecologíst & Botaníst

Contents

ę

Acknowledgements & Contact Details	íí
Section 1: Introduction	1
Process to Produce This Plan	2
What is Biodiversity?	2
Section 2: Biodiversity in Our Area	
Main Biodiversity Sites	4
Recent Progress	5
Wildlife of Kildare	6
Section 3: A Call to Action	7
Objective 1: Making Allenwood biodiversity friendly	8
Objective 2: Raising awareness of local biodiversity & how to protect it	11
Objective 3: Collecting evidence to track change & measure success	
Objective 4: Build local capacity to manage & record biodiversity	
Mapping the Actions	
Section 4: Resources	
Links to useful <mark>online res</mark> ources	
Potential project funders	
Useful contacts & sources	
Habitat Managem <mark>ent Gu</mark> idelines	
Planting for Biodív <mark>ersíty</mark>	23
Invasive Alien Spe <mark>cies</mark>	
Equipment Checklist	
Mood Board	

Acknowledgements & Contact Details

This action plan was produced as part of the Kildare Community Biodiversity Project (14LDRKLD110901) which received grant aid from Kildare LCDC through the LEADER programme. This programme is financed by the Government of Ireland under the Rural Development Programme 2014-2020 and by the European Agricultural Fund for Rural Development.

The project represented a collaboration between the Rural Development Team in County Kildare LEADER Partnership CLG and the Heritage Section in Kildare County Council. The project launched in February 2020 and culminated in February 2021.

County Kildare LEADER Partnership CLG and Kildare County Council would like to thank members of the community for their involvement and engagement with the process to develop this action plan. We would also like to thank Allenwood Tidy Towns for nominating Allenwood to take part in the project when expressions of interest were initially sought and for their role in encouraging others in the community to get involved.

Finally, we would like to thank Brian Gaynor from Green Pine Consultants and consultant ecologist and botanist, Dr. Fiona MacGowan, for their commitment and dedication to the project and for sharing their expertise generously with the community. They liaised directly with communities, delivered a dedicated programme of training sessions, produced a very helpful series of newsletters, and brought this plan together.

We hope that the Biodiversity Action Plan will be beneficial in guiding local actions to promote and protect biodiversity in the coming years.

Getting Involved:

If you wish to get involved with any of the actions outlined in this Plan, please contact either:

Allenwood Tidy Towns email: allenwoodtidytowns@gmail.com

or

Kildare County Council Heritage Officer:

Phone: 045 980791 Fax: 045 980835 Email: heritageofficer@kildarecoco.ie Website: <u>http://www.kildare.ie/countycouncil/Heritage/index.html</u>

If you would like to apply for LEADER funding towards implementing some actions in the Plan, please email the LEADER team on <u>info@countykildarelp.ie</u> or call us on 045 895450. You can also check out our website: https://www.countykildarelp.ie/

Photographs: Photos used in this Plan are courtesy of members of Allenwood Tidy Towns, Dr Fiona MacGowan, Suzanne Behan and Brian Gaynor.

Section 1:

Introduction

Allenwood is fortunate enough to be surrounded by the Grand Canal and the Bog of Allen. Like many rural villages, the main residential and commercial area is centred around a crossroads, and the vast majority of residents live in the countryside on the outskirts of the main village.

Although some of the Allenwood peatlands were previously exploited, and consequently destroyed in order to supply the former ESB power station in the village, much of it is now seeing a very welcome return of biodiversity. The local community make good use of the many hiking routes along the banks of the Grand Canal and in the nearby bogs.

Our Tidy Towns group is working to increase awareness of the biodiversity in our surrounding environment and the need to protect and enhance it. One of the main ways we are doing this is by introducing areas of biodiversity to the commercial and residential areas in our village centre. We also work closely with the local school and other community groups to organise biodiversity themed projects.

This Biodiversity Action Plan aims to guide the local community and stakeholders in their efforts to protect and restore some of this natural heritage and maximise the benefits that nature can provide for the people of Allenwood. The Plan is not intended to be a static document but rather to be regularly reviewed and updated over its life.

A healthy natural world is crucial to our way of life; it provides us with clean air & water, food, shelter, and much more!

A Starting and and

the product of the second s

Construction of the second state of the

Starting and an and a strategy and a

Process to Produce This Plan

At the end of 2019, Allenwood Tidy Towns submitted an Expression of Interest to be part of an upcoming initiative entitled the *Kildare Community Biodiversity Project*. The project was an initiative between County Kildare LEADER Partnership and the Heritage Officer in Kildare County Council. It was funded by the LEADER programme for 2014-2020. Green Pine Consultants and Dr. Fiona MacGowan were contracted to deliver the project. The team brought together qualifications in biology, ecology, botany, and landscape architecture, as well as skills in working with community groups.



The project kicked off in February 2020 with a launch night in Newbridge Town Hall. There were over 75 people in attendance from the ten communities that were selected to take part. The project involved recce visits to assess biodiversity in each community, as well as a series of free public training workshops, and the development of local Biodiversity Action Plans. Due to Covid 19 restrictions, the training sessions took place in September and October via Zoom Meetings. These were open to all stakeholders and members of the public with an interest in making their locality a better place for people and nature. During this process, the views of all participants were sought during the workshops and through a questionnaire. Several community groups attended the training sessions and their input was invaluable to the production of this Plan.

What is Biodiversity?

Biodiversity refers to the variety and variability of all living things including plants, animals, microbes, fungi and people. It also includes the places where plants and animals live (known as habitats), the interactions among living things (the web of life) and their environment (ecology).

Biodiversity is all around us, everywhere and in our everyday life. It forms complex systems that sustain life on Earth. Each part of the system is important no matter how small or trivial it may seem to us. Think of it as a puzzle; having a biodiverse system allows us to see the full puzzle but when we start to remove different pieces, or species, the picture loses important parts.

We rely completely on biodiversity to provide us with the basic elements we need such as clean air and water, food, fuel, building products and medicines. We also rely on it for the many free 'services' such as nutrient recycling, pollination and water filtration etc. It is therefore vital that we make space for nature in our towns, villages and countryside for us to continue living full and healthy lives.

"Biodiversity underpins the functioning of the ecosystems on which we depend for food and fresh water, health and recreation, and protection from natural disasters. Its loss also affects us culturally and spiritually. This may be more difficult to quantify, but is nonetheless integral to our wellbeing" - Ban Ki-moon, Secretary General of the United Nations

Section 2:

Biodiversity in

Our Area

Allenwood lies in the central parts of the original Bog of Allen and it does indeed feature some woodland which has actually developed on cutover bog habitat in recent decades. Unlike some of its neighbouring towns and villages, Allenwood does not have a long history as it developed in response to all the work associated with Bord na Móna developments on the Bog of Allen from the mid-20th century onwards. It is now a thriving community that is surrounded by a mix of bogland habitats and the beautiful Grand Canal within a walking distance of the village centre. In addition, Allenwood has a tremendous variety of peatland habitats within its locality, several such as Ballynafagh Bog, Lullymore Bog and Hodgestown Bog are acidic raised bogs habitats whereas Ballynafagh Lake features alkaline fen and lake habitats thus hosting a different set of species and furthering the biodiversity riches of this north Kildare area. Please note that further details on your local conservation site details can be found at: www.npws.ie/protected-sites/

Allenwood is surrounded by sites of important natural heritage including several bogs, Ballynafagh Lake, and the Grand Canal.

Main Biodiversity Sites

There are numerous places of important biodiversity value in Allenwood. The following are some of the main ones in and around the town.

Site of Biodiversity Interest

Grand Canal (pNHA 002104): A jewel of a landscape feature to have on the village doorstep, really came into its own as a wonderful ecosystem service during the pandemic with lots of locals walking. It is protected as a Natural Heritage Area for its habitats and species. According to the NPWS site synopsis 'The Grand Canal is a man-made waterway linking the River Liffey at Dublin with the Shannon at Shannon Harbour and the Barrow at Athy. The Grand Canal proposed Natural Heritage Area (pNHA) comprises the canal channel and the banks on either side of it. The canal system



is made up of several branches - the Main Line from Dublin to the Shannon, the Barrow Line from Lowtown to Athy, the Edenderry Branch, the Naas and Corbally Branch and the Milltown Feeder. The Kilbeggan Branch is dry at present, but it is hoped to restore it in the near future. Water is fed into the summit level of the canal at Lowtown from Pollardstown Fen, itself a pNHA. A number of different habitats are found within the canal boundaries - hedgerow, tall herbs, calcareous grassland, reed fringe, open water, scrub and woodland.'



Ballynafagh Bog (SAC 000391): a raised bog of international conservation value lying just 4.5km to the east of Allenwood, this bog is a Special Area of Conservation (SAC). This site features good examples of actively peat-forming bog sub-habitats along with cutover bog edged with scrub and birch and willow dominated woodland.

Ballynafagh Lake (SAC 001387): This SAC is a great example of an original man-made site turning into a site rich in biodiversity. The site was originally constructed as a reservoir for the Grand Canal and is still linked to the canal via the Blackwood Feeder. Over time the open water has filled in from the edges with a great mix of plant species followed by a wonderful variety of insects including beautiful Dragonflies, Damselflies and Ireland's only protected butterfly species the Marsh Fritillary. Birdlife is also great here and best of all, the site has a looped walk ensuring the public can also share in the wildlife wonders of the area.

Bog of Allen Nature Centre: Allenwood is lucky to be in proximity of the headquarters of the Irish Peatland Conservation Council (IPCC) at Lullymore West. The IPCC have set up a very informative display and nature garden that are open to the public. They also regularly hold open events where lots can be learned. Volunteer effort is always welcomed as they work to conserve various sites including the nearby Lodge Bog North where a boardwalk makes the bogland landscape accessible to all. See <u>www.ipcc.ie</u> for more information.

Recent Progress

A lot of work has been carried out in recent years already to enhance the town's biodiversity. The following are some examples of these:

- Introduction of bug hotels around the main village including the Bugglinton Hotel in front of Cushalla residential estate.
- A school garden was created with the local school for the pupils to enjoy and use as an outdoor learning classroom.
- Clearing and development of a wildflower garden on a disused road verge.
- Shrubs were supplied and planted in Whitethorn Park estate to create habitat for wildlife.
- In December 2020, Allenwood Tidy Towns planted over 200 metres of native hawthorn hedging in Woodlawn estate. This was one of the actions identified as part of the biodiversity training carried out during 2020. The project was delivered with the support of the charity 'Trees on the Land'.
- In autumn 2020, members of the local community took part in the Kildare Community Biodiversity Project. It involved three biodiversity training sessions (all online) and led to the production of this Action Plan.

500 native trees were planted by volunteers during the 2020-21 tree planting season

NGTO

Wildlife of Kildare



6

Section 3: A





This is a shared plan of action for the village to build on the recent progress made to improve areas for biodiversity and to start developing other opportunities to maximise the village's full biodiversity potential. In doing so this will hopefully engage new people and groups in managing their local green space with biodiversity in mind. The plan has four main objectives, each with several targets and actions:

- 1. **Objective 1:** Making Allenwood wildlife friendly
- 2. **Objective 2:** Raising awareness of local wildlife and how to protect it.
- 3. **Objective 3:** Collecting evidence to track change and measure success.
- 4. **Objective 4:** Build local capacity to manage and record biodiversity.

Did you know: Irish pollinators are estimated to contribute €59 million annually to the Irish economy!

Objective 1: Making Allenwood biodiversity friendly

All types of land can be used to increase the levels of biodiversity in the village including built features and green spaces. Each landowner whether public or private can also play their part in enhancing their lands for biodiversity.

Target	Target 1.1 Make the village's public spaces more biodiversity friendly			
No.	Action	Who	When	
1.1.1	 Produce and implement a green infrastructure plan for the Main Street that would explore opportunities to maximise the visual, environmental and biodiversity potential of the village centre. Options to consider could include: Further develop / enlarge the area of pollinator friendly herbaceous perennials allowing for access throughout the year and Christmas festivities including the tree. Create pollinator friendly flower beds at each side of the crossroad. Create space for street tree planting. Install rain gardens in front of the buildings at Derrymullen (as part of an infrastructure plan). 	Brendan Wyse to produce project scope and seek funding Landscape Architect to develop the plan	Long term (5 years)	
1.1.2	Extend the flower bed to the side of Allenwood XL shop with pollinator friendly herbaceous perennials to the edge of the road. Explore the potential to grow climbers on the wall e.g. native honeysuckle (<i>Lonicera pericyclemon</i>)	Allenwood Tidy Towns Group	Short term (2 years)	
1.1.3	Manage any wider grass verges on approach roads as wildflower meadow.	Allenwood Tidy Towns Group	2021	
1.1.4	Explore the opportunity to plant avenues of native trees (e.g. Oak or Pine) on the approach roads.	Brendan Wyse	Short term (2 years)	
1.1.5	Install raised long containers at the front of Glennon's wall and plant with pollinator friendly planting including Honeysuckle climbers. Potential to make this into a Community Herb garden either. <u>See: www.pollinators.ie/wordpress/wp-content/uploads/2019/03/AIPP-</u> <u>Herbs-A5-Flyer-PRINT.pdf</u>	Martina O'Neill Glennons Pub	2021	

Target 1.2 Make the village's private lands more biodiversity friendly			
No.	Action	Who	When
1.2.1	Run a 'Free Garden Tree Giveaway' on a Saturday morning in Feb/March. Tree mix (whips only) to include: Rowan, Birch, Hazel and Wild Cherry.	Allenwood Tidy Towns Group Residents Associations	2021-22
1.2.2	Explore the potential for managing some of the grass areas around the Community buildings and Mens Shed area as small wildflower meadows.	Martina O'Neill Na Fianna Mens Shed	Short term (2 years)
1.2.3	Explore the opportunity to create a natural playground at a suitable location within the village.	Brendan Wyse / Michelle O'Neill	Short term (2 years)

Target	: 1.2 Make the village's private lands more biodiversity	/ friendly	
No.	Action	Who	When
1.2.4	 Explore the opportunity to carry out the following habitat and visual enhancement works in residential estates in the town: Plant native hedgerows or climbers against internal boundary concrete walls and along the front boundaries of residential estates in the town. Manage sections of residential green spaces as wildflower meadows, either bulb, shortcut or hay meadows. For bulb meadows species such as Snowdrops, Bluebells, Crocus spp., Muscari, etc. can be planted. Create pollinator friendly planting beds by renovating existing shrub / flower beds or creating new ones at suitable locations in estates. The management of these should be taken on by the local residents. Plant copses of trees on residential green spaces and manage the grass underneath as bumblebee nesting habitat (left uncut). Plant bulbs and wildflowers into these areas to add colour and increase the biodiversity value. Install bird and bat boxes at suitable locations. Where possible create a wildlife pond. Secure with fencing if necessary. The large green spaces and internal boundary walls in Woodlawn and Whitethorn Park are good examples of opportunities to make significant gains for biodiversity whilst also delivering benefits for the local residents e.g. natural play. 	Allenwood Tidy Towns Group Residents Associations	Long term (5 years)
1.2.5	 Explore the opportunity to enhance biodiversity within Scoil Mhuire grounds by: A. Managing the grass verge on the village side as a wildflower meadow with spring bulbs. B. Creating raised herb beds in the front yard. C. Plant an edible hedge along the boundary between the sports pitch and the church grounds. D. Creating a planting trench along the boundary wall on the village side to allow for native climbers @ 3/m. Use native Ivy and Honeysuckle (requires trellis to support it). Explore the opportunity to soften the car park of the Parish Church and 	Michelle O'Neill School Principal Brendan Wyse	Short term (2 years) Long term (5
1.2.0	 make it more people & biodiversity friendly by: Installing pollinator friendly rain gardens and bioswale verges at selected locations. Include trees in the proposed beds. Consider managing the grass verge to the front of the church as a bulb and short cut wildflower meadow. A Yew hedge could be planted against the front wall. Developing a pedestrian friendly tree lined path / avenue from the front gate to the church front door. 	Parish Office	years)
1.2.7	Explore the opportunity to strengthen / create shelter belts of native trees throughout the grounds of Allenwood GAA. These will create shelter for the pitches, create a parkland feel and enhance the biodiversity value of the grounds. They will also offer the opportunity to run a club fundraising effort through a 'Sponsor a Tree' campaign.	Brendan Wyse Allenwood GFC	Short term (2 years)

Target 1.3 Make the village's surrounding lands more biodiversity friendly			
No.	Action	Who	When
1.3.1	Explore the opportunity to enhance the grass verges along the canal for biodiversity by creating wildflower meadows in wider verges and to improve pedestrian access to the Canal from the village.	Allenwood Tidy Towns Group	Short term (2 years)
1.3.2	Carry out a hedgerow resilience project by augmenting existing hedgerows in the surrounding landscape with new trees such as Oak, Wild Cherry, etc. This will future-proof hedgerows against the potential impacts of Ash Dieback.	Allenwood Tidy Towns Group	Short term (2 years)
1.3.3	Explore the opportunity to install kerbing, wildflower meadow strip and an interpretation panel at Skew Bridge.	Isabel Whelan	Short term (2 years)

Target 1.4 Deliver species-specific conservation projects				
No.	Action	Who	When	
1.4.1	Carry out a Brimstone butterfly project: plant their larval food plant the native Buckthorn bush and run a promotional event about the species / project. Source native Purging buckthorn (<i>Rhamnus cathartica</i>).	Brendan Wyse	2021	

Objective 2: Raising awareness of local

biodiversity & how to protect it

It is important to raise awareness so that the public, community & residential groups, and businesses know how to help our wildlife.

Target 2.1 Increase the number of people within the community who are aware of theirlocal biodiversity and who understand the need to conserve itNo.ActionWhoWhen2.1.1Install interpretation posts at selected locations along the Canal. These
should cover the history of the canal and also the wildlife found on it.Michelle O'Neill
(Brendan Wyse2021

2.1.1	should cover the history of the canal and also the wildlife found on it.	/ Brendan Wyse	2021
2.1.2	Explore the opportunity to paint murals on selected utility boxes showcasing local biodiversity. See Abbeyleix Tidy Towns street art project.	Martina O'Neill / Brendan Wyse	2021
2.1.3	 Run a minimum of 1 wildlife related event (e.g. walks, talks, workshops) each year. This should use the results of the questionnaire in the back of this Plan as a guide for topics of interest and how to deliver them during Covid 19. This should include a: Bat walk and talk Wildlife of the canal Peatland wildlife walk and talk 	Allenwood Tidy Towns Group	Ongoing annually
	These can be delivered as Allenwood only events or in partnership with other neighboring communities where appropriate.		
2.1.4	Use vacant shop fronts on Main Street to display / interpret the local natural, built and cultural heritage of Allenwood.	Martina O'Neill	2021
2.1.5	Continue to use local social media to raise awareness of local biodiversity and conservation issues.	Michelle O'Neill / Brendan Wyse	Ongoing
2.1.6	Install an orientation and interpretation board in the centre of the village. This should highlight sites of interest around the village including those of natural heritage.	Michelle O'Neill / Brendan Wyse	2021
2.1.7	Facilitate a meeting and plan for the future development / management of the peatlands around the village that will maximise the benefits for the local community and biodiversity.	Brendan Wyse	2021

Target 2.2 Support education opportunities in schools at all levels			
No.	Action	Who	When
2.2.1	Ensure the local school has a copy of the All-Ireland Pollinator Plan guide for schools and the Junior All-Ireland Pollinator Plan and are aware of all the resources available at www.pollinators.ie/resources	Michelle O'Neill	2021
2.2.2	Support the local school with wildlife events / activities. Where possible this should utilise the different areas of habitat on the campus. This can be a wildlife walk, talk, or workshop.	Michelle O'Neill	Ongoing
2.2.3	Install signage to maximise outdoor learning about the different areas of biodiversity habitat on the school ground. These can be created by the school pupils as part of art class activities.	Brendan Wyse	2021

Target 2.3 Provide clear information to different sectors within the community on how				
they can take actions to enhance their spaces for biodiversity				
No.	Action	Who	When	
2.3.1	Participate in, and if necessary help organise, a half day weed control workshop to raise awareness of the harmful effects of herbicide use on human health and for biodiversity to different landowners around the town. This workshop should also cover alternative weed control solutions where weed control is necessary and encourage a change of mindset in other situations where 'weeds' could be allowed to grow.	Allenwood Tidy Towns Group	2021	
2.3.2	Organise this event in partnership with other local communities. Participate in, and if necessary, help organise, a series of county wide farm talks (min. of 2 per year) that will positively enhance biodiversity in the landscape e.g. utilizing farm green infrastructure for the farm business, farm woodland grants, etc. Communicate the details of each event with the local farming community.	Allenwood Tidy Towns Group	Short term (2 years)	
2.3.3	Ensure the different sectors within the community have copies of the relevant All-Ireland Pollinator Plan resource guides e.g. sporting organisations, faith communities, etc.	Brendan Wyse	2021	
2.3.4	Post links to the All-Ireland Pollinator Plan guides on local social media each year.	Michelle O'Neill / Brendan Wyse	Ongoing annually	
2.3.5	Implement a policy of no Invasive plant species in new planting schemes in the village. e.g. no Laurel (<i>Prunus laurocerasus</i>)	Allenwood Tidy Towns Group	Long term (5 years)	
2.3.6	Engage with Kildare County Council to ensure that all new developments in the village incorporate best practice green infrastructure design principles (e.g. use of bioswales) and biodiversity features (e.g. Swift bricks, see Action 1.4.1). Green infrastructure design should ideally be done at the planning and design stage. Where plans have developed beyond planning, engage with the developers about the benefits that green infrastructure design can deliver for them.	Brendan Wyse	2021	

Objective 3: Collecting evidence to

track change & measure success

To ensure that our actions are making a difference we need to gather a baseline of data on our wildlife and then measure our success or lack thereof against this. This data can be gathered through regular surveys and Citizen Science efforts. This plan sets out the following targets to achieve this:

Target 3.1 Build a baseline of data on local biodiversity and track changes			
No.	Action	Who	When
3.1.1	Engage with local environmental Non-Government Organisations (eNGOs) about carrying out a survey of Swifts in the village. If there are local records found then identify potential sites to install new nest boxes and a caller.	Brendan Wyse / Isabel Whelan Local eNGOs	2021
3.1.2	Facilitate Wild Kildare's 'Moth Atlas' for the county	Allenwood Tidy Towns Group Wild Kildare	Short term (2 years)
3.1.3	Develop at least 1 bumblebee transects in the town and submit records to the NBDC	Allenwood Tidy Towns Group	2021
3.1.4	Develop at least 1 butterfly transect in the town and submit records to the NBDC	Allenwood Tidy Towns Group	2021
3.1.5	Record all biodiversity records onto the National Biodiversity Data Centre. Encourage other members of the community to do likewise.	Allenwood Tidy Towns Group	Ongoing
3.1.6	Record and map all biodiversity actions delivered at: https://pollinators.biodiversityireland.ie/	Brendan Wyse	Ongoing

Target 3.2 Measure progress of this Plan on a regular basis			
No.	Action	Who	When
3.2.1	Set up a sub-committee that will be responsible for carrying out an annual review and steering the delivery of this BAP. This should include representatives of different sectors within the community.	Allenwood Tidy Towns Group	Short term (2 years)
3.2.2	The sub-committee shall carry out an annual review of the Action Plan.	Allenwood Tidy Towns Group	Ongoing annually
3.2.3	Carry out a more detailed mid-term review of the Action Plan.	Allenwood Tidy Towns Group	Ongoing annually
3.2.4	Carry out a full detailed review of the Action Plan in the final year.	Allenwood Tidy Towns Group	Long term (5 years)
3.2.5	Plan for the updating / renewing of a subsequent 5-year plan to run from 2026-2030.	Allenwood Tidy Towns Group	Long term (5 years)

Objective 4: Build local capacity to

manage & record biodiversity

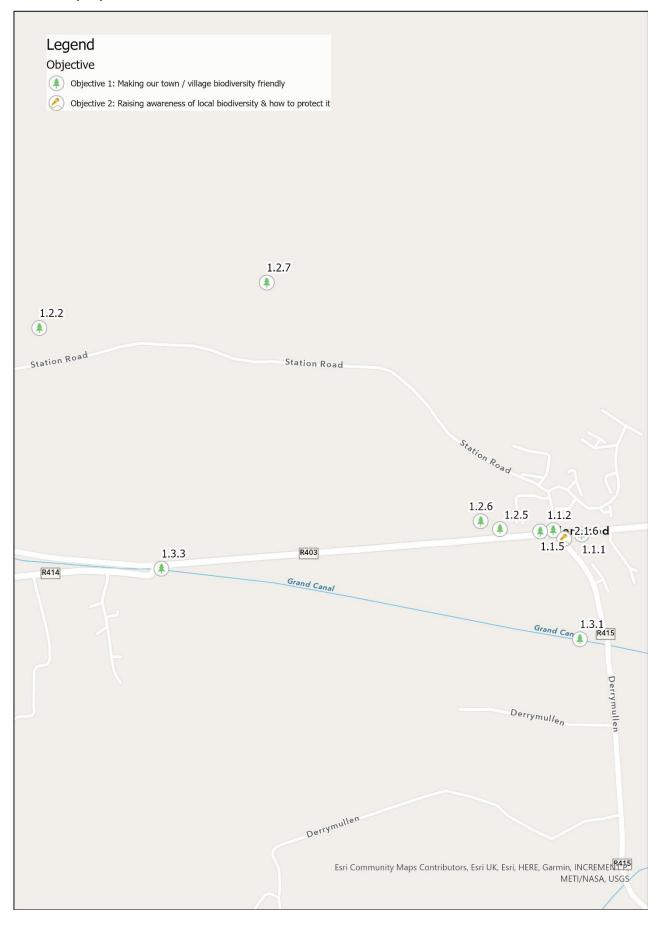
The following targets and actions aim to ensure that we have the resources and capacity to carry out the actions identified in Objectives 1-3.

Target 4.1 Build the capacity within the community to manage and record biodiversity			
No.	Action	Who	When
4.1.1	Identify all wildlife groups active in Allenwood and make contact and offer help / partner on local projects.	Brendan Wyse	2021
4.1.2	Identify sources of native wildflowers (this should include Yellow Rattle) as places for community seed collections - this can include other donor sources in the county	Isabel Whelan	2021
4.1.3	Create an email list of local volunteers who can be called upon for practical conservation volunteering events throughout the year such as management of wildflower meadows, invasive species removal, tree planting, etc. (ensure GDPR guidelines are taken)	Brendan Wyse	2021
4.1.4	Hold an event to communicate this BAP to the local community.	Allenwood Tidy Towns Group	2021
4.1.5	Participate in a meeting of all 10 Kildare 2020 BAP applicants to discuss opportunities for collaboration to deliver selected projects outlined in this Plan.	Allenwood Tidy Towns Group	TBD

Target 4.2 Build up local resources of materials and equipment to manage and record biodiversity

biodiversity			
No.	Action	Who	When
4.2.1	Engage with the Men's Shed about using their community polytunnel at a secure location. This will be used to grow all the town's flowers and plants for use in new community planting schemes. This will create the opportunity to raise funds by selling native plants and pollinator friendly plants.	Martina O'Neill Na Fianna Men's Shed	2021
4.2.2	Source meadow maintenance equipment for community use. Options available are to 1) purchase equipment, potentially in partnership with other neighbouring towns and villages; 2) work with the private sector to build up their capacity for managing meadows (hire companies and / or local landscape contractors), or 3) to work with KCC for them to build internal capacity / resources. If working with other neighbouring groups then an annual schedule for its use, maintenance /servicing plans, insurance & other costs should be agreed in advance.	Allenwood Tidy Towns Group	Long term (5 years)
4.2.3	Build up a stock of biodiversity educational resources. Liaise with the local library.	Allenwood Tidy Towns Group	Short term (2 years)
4.2.4	Build up a stock of biodiversity recording equipment such as bat detectors, moth traps, etc.	Allenwood Tidy Towns Group	Long term (5 years)

Mapping the Actions



Section 4: Resources

It is not necessary to re-invent the wheel in order to deliver this plan. There are numerous people, organisations, publications and online resources available to achieve the best possible outcomes. Some of these are outlined in this section, although this is not intended to be an exhaustive list. It will also be important that as new information becomes available that this should be considered and actions delivered or adjusted accordingly.

Did you know: Of the 62,000 townland names in Ireland, 13,000 have reference to trees and 1,600 have some derivation of 'dair' the Irish word for oak. For example, Cill Dara (Kildare) meaning 'Church of the Oak' Kildare.

> This leaf vacuum can be used to harvest native wildflower seed from local meadows which can then be used to increase diversity in new community meadows.

Links to useful online resources

The following is a list of useful links to guides on a range of common biodiversity subjects.

Subject	Link(s)	
Bats	<u>https://www.batconservationireland.org/</u>	
	<u>https://kildarebatgroup.wordpress.com/</u>	
Birdwatching	<u>http://www.birdwatchkildare.com/?page_id=23</u>	
	<u>https://birdwatchireland.ie/irelands-birds-birdwatch-ireland/</u>	
	• <u>www.irishbirding.com</u>	
Children's Biodiversity	https://birdwatchireland.ie/our-work/fun-learning/for-kids/	
Activities	<u>https://www.woodlandtrust.org.uk/blog/2020/03/kids-nature-activities-self-isolation/</u>	
	<u>https://www.rspb.org.uk/fun-and-learning/</u>	
General Biodiversity	<u>https://www.biodiversityireland.ie/</u>	
Issues	• <u>www.npws.ie</u>	
Habitat Boxes	<u>https://www.biodiversityireland.ie/wordpress/wp-content/uploads/Pollinator-How-to-</u>	
	<u>Guide-1-ALT_FINAL.pdf</u>	
	<u>https://birdwatchireland.ie/app/uploads/2019/09/Nestboxes-factsheet.pdf</u>	
	<u>https://www.batconservationireland.org/wp-</u>	
	content/uploads/2015/05/BCIrelandGuidelines_BatBoxes.pdf	
Hedgerows	<u>https://www.biodiversityireland.ie/wordpress/wp-content/uploads/Pollinator-How-to-</u> <u>cuide 2 FINIU 4 melf</u>	
	 <u>Guide-3-FINAL-1.pdf</u> https://www.heritagecouncil.ie/content/files/conserving hedgerows 2mb.pdf 	
	 <u>https://63273-649646-raiktcquaxqncofqfm.stackpathdns.com/wp-</u> content/uploads/2019/04/Hedgerow-CasestudyASPaul21-Send-for-New-Website.pdf 	
	 https://mosart.ie/wp-content/uploads/2016/02/Irish-Hedgerows-Networks-for-Nature.pdf 	
	 www.hedgelaying.ie 	
Interpretative Signage	 https://www.nature.scot/sites/default/files/2019-11/Guidance%20- 	
	%20Natural%20heritage%20interpretation 1.pdf	
	 https://www.heritagecouncil.ie/content/files/bored_of_boards_1mb.pdf 	
	 https://pollinators.ie/resources/signage-templates/ 	
Invasive Alien Species	https://invasivespeciesireland.com/	
	<u>https://www.fisheriesireland.ie/Invasive-Species/invasive-species.html</u>	
Local Biodiversity News	• https://www.facebook.com/Wild-Kildare-1437313092971392/	
	<u>http://www.birdwatchkildare.com/</u>	
	<u>https://kildarebatgroup.wordpress.com/</u>	
	<u>http://www.kildare.ie/CountyCouncil/Heritage/Biodiversity/</u>	
Nature Trails	<u>http://www.walkingroutes.ie/WalkingTrails/Kildare</u>	
Orchards	<u>http://www.irishseedsavers.ie/blog/wp-content/uploads/2014/10/CreatingAnOrchard.pdf</u>	
	<u>https://assets.publishing.service.gov.uk/government/uploads/system/uploads/attachment_d</u>	
	ata/file/11466/1973262.pdf	
	<u>http://www.wetlandsystems.ie/goephow.html</u>	
	<u>https://www.theorchardproject.org.uk/</u>	
Peatlands	• <u>www.ipcc.ie</u>	
	www.bordnamona.ie/transform/biodiversity	
Dollingtor Friendly	www.abbeyleixbog.ie https://www.abbeyleixbog.ie	
Pollinator Friendly Planting Schemes	<u>https://pollinators.ie/resources/</u> <u>https://pollinators.ie/wordpross/wordpross/wordpross//wordpross/ </u>	
Flanting Schemes	 <u>https://pollinators.ie/wordpress/wp-content/uploads/2018/04/Planting-Code-2018-WEB.pdf</u> www.rbs.org.uk 	
Pollinators	www.rhs.org.uk https://pollinators.ie/	
Recording Biodiversity		
Reducing Herbicide Use	 <u>https://www.biodiversityireland.ie/record-biodiversity/</u> <u>https://greensideup.ie/16-natural-alternatives-to-herbicide-why-you-should-use-them/</u> 	
Schools & Biodiversity	 https://greenschoolsireland.org/biodiveristy/ 	
Schools & Diouiversity	 https://pollinators.ie/schools/ 	
	 <u>http://www.heritageinschools.ie/teachers-resources/strand/living-things-science/p3?g=&c=</u> 	
	- <u>map//www.nettageniscioois.c/redeners/resources/strand/iving-timgs-science/p3:q=&c=</u>	

Subject	Link(s)	
	https://www.eckilkenny.ie/images/Biodiversity_Plan_for_Schools.pdf	
	<u>http://www.heartoftheglens.org/cms/wp-content/uploads/2017/12/Teachers-Outdoor-</u>	
	Learning-Resource.pdf	
	<u>http://www.ipcc.ie/discover-and-learn/resources/</u>	
Swifts	<u>https://birdwatchireland.ie/our-work/surveys-research/research-surveys/swift-surveys/</u>	
	<u>www.swiftconservation.ie/</u>	
Tree Identification &	<u>https://www.treecouncil.ie/nativeirishtrees</u>	
Selection	https://drive.google.com/file/d/0B-qemRFHRDRSVnh3bmxGOEVaMHc/edit	
	<u>http://www.clarecoco.ie/services/planning/publications/tree-design-guide-for-towns-and-</u>	
	villages-in-co-clare-2017-28115.pdf	
Wildflower Meadows	<u>https://pollinators.ie/wordpress/wp-content/uploads/2018/04/How-to-guide-Wildflower-</u>	
	Meadows-2018-WEB.pdf	
Wildflowers	<u>http://www.wildflowersofireland.net/index.php</u>	
	• <u>www.bsbi.org</u>	
Wildlife Ponds	<u>https://www.wildlifetrusts.org/actions/how-build-pond</u>	
	<u>https://invasivespeciesireland.com/wp-content/uploads/2017/10/AQUATICS_BOOK5.pdf</u>	
Woodland	<u>http://www.woodlandsofireland.com/sites/default/files/Management%20Guidelines%20for</u>	
	%20Ireland%27s%20Native%20Woodlands%202017.pdf	
	 https://www.forestryfocus.ie/social-environmental-aspects/biodiversity-and-nature- 	
	conservation/biodiversity-in-forests/conservation-and-restoration/	
	<u>http://www.woodlandsofireland.com/sites/default/files/Silvicultural%20Guidelines%20for%2</u>	
	ONative%20Trees.pdf	
	<u>https://www.wildlifetrusts.org/wildlife-advice/how-manage-woodland-wildlife</u>	

Potential project funders

The following table outlines some of the potential sources of funding to help deliver the actions outlined in this Plan. It is also worth remembering other traditional forms of fundraising such as working with local businesses, bucket collections, table quizzes, etc.

Fund / Funding Body	Description
LEADER Programme, County Kildare LEADER Partnership CLG	To discuss potential project ideas and the availability of funding, contact the County Kildare LEADER Partnership offices at (045) 895 450 or email <u>info@countykildarelp.ie</u> . Website: <u>www.countykildarelp.ie/</u>
Kildare County Council	For additional information in relation to funding for biodiversity and heritage projects, contact the Heritage Officer - Tel. 045 980791 or email <u>heritageofficer@kildarecoco.ie</u>
Community Environment Action Fund – Kildare County Council	Formerly known as LA21, this fund covers small community environmental projects.
Community Foundation for Ireland	The Community Foundation for Ireland has funded biodiversity surveys and action plans under their Environment and Nature programme. <u>https://www.communityfoundation.ie/insights/news/environment-and-nature-fund-2019</u>
Heritage Council	The Heritage Council supports a wide range of heritage projects throughout the country through our annual grants programme. https://www.heritagecouncil.ie/funding
Waters & Communities	Their aim is to support communities and stakeholders in the delivery of local water quality projects and initiatives and have an annual grant package available. Contact your local officer to discuss potential projects by searching: http://watersandcommunities.ie/community-water-officers/
Trees on the Land	This charity aims to increase the amount of native Irish trees across Ireland. https://www.treesontheland.com/
NeighbourWood Scheme	This Forestry Service grant supports the creation and enhancement of new native community woodland schemes over 1ha in size (up to 12ha size) including the improvements to woodland facilities such as trail infrastructure. <u>https://www.agriculture.gov.ie/media/migration/forestry/grantandpremiumschemes/201</u> <u>5/NeighbourWoodScheme240717.pdf</u>

Useful contacts & sources

To help deliver the actions it will be important to work with a range of local and national stakeholder groups. The following outlines some of these. It is worth remembering that there may also be local individuals in your community who have particular interests and skillsets worth tapping into to deliver the actions. Remember that skills other than ecological skills can be an important asset when delivering certain actions.

Organisation / Group	Area of Expertise	Contact Details
Kildare County Council	The local Heritage Officer is available to discuss and provide information on biodiversity and heritage related matters and projects.	Tel. 045 980791 or email heritageofficer@kildarecoco.ie
Kildare Public Participation Network	Public Participation Networks (PPNs) act as an independent structure to facilitate public participation in policy and decision making with the local authorities. Community and voluntary, social inclusion, and environmental groups are encouraged to join Kildare PPN.	Telephone: 045 980700 Email: <u>admin@kildareppn.ie</u> Website: <u>https://www.kildareppn.ie/</u>
County Kildare LEADER Partnership CLG	If your idea is eligible in principle for LEADER funding, a Project Development Officer will work with you to develop specifications of your project, help you with procurement, and assist in bring forward an application for funding. Funding is available in the following categories: capital, training, marketing, and analysis and development	Telephone: (045) 895 450. Email <u>info@countykildarelp.ie</u> . Website: <u>www.countykildarelp.ie/</u>
Wild Kildare	Local volunteer environmental organisation.	https://www.facebook.com/Wild-Kildare- 1437313092971392/
Irish Wildlife Trust	National environmental charity covering all aspects of biodiversity.	https://iwt.ie/
BirdWatch Ireland Kildare	For information on Ireland's birds.	https://birdwatchireland.ie/
National Parks and Wildlife Service	Responsible for managing the Irish State's nature conservation responsibilities.	https://www.npws.ie/
All-Ireland Pollinator Plan	National Plan with the aim of creating an Ireland where pollinators can survive & thrive.	https://pollinators.ie/
National Biodiversity Data Centre	National centre for the collection, collation, management, analysis and dissemination of data on Ireland's biological diversity.	https://www.biodiversityireland.ie/
Vincent Wildlife Trust	National environmental charity with the aim of conserving and research into selected Irish mammals.	https://www.vincentwildlife.ie/
Botanical Society of Britain & Ireland	National organisation that promotes the study, understanding and enjoyment of British and Irish botany.	https://bsbi.org/ireland
The Local Authority Waters Programme (Waters & Communities)	A shared service working with Local Authorities and State agencies to meet obligations under the EU Water Framework Directive for the development and implementation of River Basin Management Plans in Ireland.	http://watersandcommunities.ie/

Allenwood Tidy	Local Tidy Towns group.	allenwoodtidytowns@gmail.com
Towns	, , ,	
Bat Conservation	An all-Ireland charity that promotes	https://www.batconservationireland.org/
Ireland	the conservation of bats and their habitats.	
Kildare Bat Group	Members of Bat Conservation Ireland with a particular interest in Kildare bats.	https://kildarebatgroup.wordpress.com/
Kildare Animal Foundation	A local non-profit organisation dedicated to the welfare of cats, dogs and small animals.	https://animalfoundation.ie/
Irish Peatland	A national charitable organisation with	http://www.ipcc.ie/
Conservation	the aim of conserving and protecting a	
Council	representative sample of Irish bogs, and to campaign on bog-related issues.	
Kildare Community 4 Climate Action	This is a network of groups and individuals who are working together for climate action and community resilience in Kildare. The network originated as a result of the LEADER-funded "Communities 4 Climate Action" training programme that was held in 2019.	https://www.facebook.com/KildareC4CA/



The All-Ireland Pollinator Plan is one of the best sources of information on how to make our community spaces better for pollinators and wildlife in general. Check out the resources section of their website here:

https://pollinators.ie/resources/

Habitat Management Guidelines

Wildflower Meadows:

Before creating any new meadows, it is important to consider and plan for the maintenance requirements. If the proper planning is not done at the outset it may cause considerable hassle down the line. This is particularly important for the end of season cut of a hay meadow as the grass could be knee height. Remember meadows are managed landscapes! You will need to consider the following:

- Who is going to cut the meadow?
 - Is it volunteers, the local authority or a contractor?
 - Or for larger meadows can it be conservation grazed?
- How are they going to cut it?
 - Have they got the right equipment suitable for the site?
- How are you going to gather and remove the cuttings from the site?
- What are you going to do with the cuttings after they have been removed from the site?

There are a few different types of wildflower meadows that you may consider depending on your site and preferences. Each requires different management. We have listed two such types of meadows here:

Hay Meadows:

- Cut 1-2 times per year, once at the beginning of the season to remove any winter growth and a final cut in mid-August to September (if there are late flowering species then you may consider delaying the cut)
- Mow the fringes along paths, car parks and roadsides
- Mow paths through larger meadows to encourage people to use them
- Put up signs to let people know what you are doing
- Increase species diversity as needed by harvesting local seed and either over-seeding it on the grass after it has been cut or by growing the seed on as plug plants for planting out the following spring.
- Control listed noxious weeds.

Short Cut Meadows:

- Cut approximately every 6 weeks from mid-April through to autumn
- Mow the fringes along paths, car parks and roadsides
- Mow paths through larger meadows to encourage people to use them
- Put up simple signs to let people know what you are doing
- Increase species diversity as needed by harvesting local seed and either over-seeding it on the grass after it has been cut or by growing the seed on as plug plants for planting out the following spring.



For more information visit the All-Ireland Pollinator Plan website and resources page:

https://pollinators.ie/wordpress/wp-content/uploads/2018/04/How-to-guide-Wildflower-Meadows-2018-WEB.pdf

Designing and Planning for New Tree Planting in Community Spaces:

For the creation of new areas of community woodlands, copses, avenues or individual trees on community spaces the most important thing to remember is 'Right Tree Right Place'. Remember that for all larger woodland creation projects and works on existing woodlands, you should always seek expert advice before proceeding.

The following are some of the practical considerations that should help guide you in the design and planning for smaller tree planting projects:

Local Site Considerations	Soil - is it very wet or free draining?
	Is the site designated (as natural, built or archaeological) or adjoining a designated site or site of particular biodiversity interest? If so, check with relevant organisation for approval.
	For larger planting schemes, do you need to prepare the site for planting?
	Do you need to protect against rabbits / hares / deer?
	Check for overhead powerlines or underground services.
Practical Design Considerations	Consider safety and sightlines - set back from primary paths in public spaces or at road junctions
considerations	Consider whether anti-social behaviour is a problem in the area and manage for it in advance
	Where possible, include other community amenities as part of larger planting schemes - paths, outdoor classrooms, natural play, picnic tables, etc.
	Consider neighbouring houses before planting.
	Where possible, plant small groups of trees in public spaces instead of lots of individual trees. This will be easier to maintain.
	When planting trees at larger sizes you'll need to stake and tie them. Remember to adjust tree ties each year and remove after 2-3 years.
Community & Stakeholder Consultation	Consult with local community to gain support for the works. Be innovative with how you engage local families and children in the development of the woodland e.g. dedicate a tree to each family resident next to the project, carry out volunteer tree planting events, develop ancillary amenities such as benches and natural play, etc.
	Communicate the plans with the person or organisation responsible for maintaining the green spaces (i.e. local authority, contractor or local volunteer) to avoid accidental damage to the trees.
	Agree a plan for managing around the base of individual trees to avoid damage from lawnmowers and strimmers.

For more practical information, check out the Trees on the Land website: <u>https://www.treesontheland.com/planting-guide</u>

Managing for Pollinators:

- Think about their essential needs food, water, & shelter and try to provide these where possible because just like us they cannot survive without them.
- Use pollinator friendly perennials (and small shrubs such as lavender) instead of annual bedding plants in flower beds and containers (see Appendix 2 for some options).
- For butterflies and moths, consider the larval foodplants of these species. For example, the nettle is the foodplant for the caterpillars of 5 species of butterfly.
- Minimise the use of herbicide for managing weeds. Where possible try to embrace these native wildflowers for their visual interest and biodiversity value.
- Check out the All-Ireland Pollinator Plan for lots of practical tips and ideas on managing for pollinators: <u>https://pollinators.ie/</u>



Did you know: 100 crops provide 90% of the world's food. Of these, 71 are pollinated by bees!



Planting for Biodiversity

Pollinator-friendly plant list recommended for community / garden flowerbeds			
Herbaceous Perennials – tall for the back of beds	Herbaceous Perennials – short for the front of beds		
 Japanese anemones (Anemone x hybrid) – pink and white (autumn); Verbena bonariensis (late summer); Foxgloves (Digitalis spp) (early summer) – both pink and white varieties; Mullein (Verbascum spp) (summer); Fennel (Foeniculum vulgare); Teasel (Dipsacus sp.) - Goldfinches love their seeds in winter. Some Rudbeckia daisies will add bold colour too. 	 Sedum 'Autumn Joy' (autumn); Masterwort (Astrantia major) (available in various shades of pink and white, long flowering from summer into autumn); Yarrow (Achillea spp) (summer into autumn); Avens (Geum sp.) – brightly coloured with long-lasting flowers; Columbine/Granny's bonnet (Aqiliegia sp) (early summer) Macedonian scabious (Knautia macedonica). Hardy Geraniums/Cranesbills (Geranium spp) in a mix of colours, blue, pink and white. These plants (particularly blue varieties such as 'Johnson's blue') partner well with Lady's mantle (Alchemilla mollis) which are particularly lovely planted along the edges of beds. Lenten Hellebores (Helleborus orientalis) will give winter and spring interest. Penstemons: A semi-woody perennial with tubular flowers that last from early summer right through to late autumn. Lady's mantle (Alchemilla mollis): attractive green flowers and leaves that flop over bed edges. 		

Also consider:

- Herb species are great for pollinators as well as providing food for ourselves: chives, thyme, rosemary, oregano / marjoram and sage.
- Native wildflowers add great colour and biodiversity interest & will be a great addition to flowerbeds. Some may be crucial for different species of native biodiversity as food plants.

General list of shrub and tree species recommended for biodiversity enhancement:

Native Hedgerow Mix Species to Select From	Planting & Managing a Native Hedgerow for Biodiversity
 The main hedging species is: Hawthorn / Whitethorn (<i>Crataegus monogyna</i>) Smaller percentages of the following species: Elder (<i>Sambucus nigra</i>) Blackthorn (<i>Prunus spinosa</i>) Hazel (<i>Corylus avellana</i>) Holly (<i>Ilex aquifolium</i>) Privet (<i>Ligustrum vulgare</i>) Spindle (<i>Euonymus europaeus</i>) Guelder rose (<i>Viburnum opulus</i>) Dog rose (<i>Rosa canina</i>) 	 Plant @ 4-8 plants per metre Plant in a double staggered row where possible Allow 1.5-2m width for a mature hedge – the wider the better! Cut on a 3-year cycle so that the it can flower and fruit Cut outside the bird nesting season (1st March-31st August) unless for road safety reasons

Trees such as Oak (*Quercus robur*), Crab apple (*Malus sylvestris*), etc. should be planted randomly along the length

Pollinator-friendly trees and shrubs recommended for community / garden flowerbeds			
Wildlife-friendly tree species	Wildlife-friendly shrub species		
 Pedunculate oak (<i>Quercus robur</i>) – prefers neutral/limestone soils Sessile oak (<i>Quercus petraea</i>) – prefers slightly acid soils Willow (<i>Salix</i> spp) – good for damp/ waterside conditions Hazel (<i>Corylus avellana</i>) – likes neutral to limey soils Alder (<i>Alnus glutinosa</i>)– good for damp/ waterside conditions Aspen (<i>Populus tremula</i>) Silver birch (<i>Betula pendula</i>) Downy birch (<i>Betula pubescens</i>) - good for damp/ waterside conditions Yew (<i>Taxus baccata</i>) – note that 'fastigiata' is the upright form (Irish Yew) Holly (<i>Ilex aquifolium</i>) Rowan / Mountain ash (<i>Sorbus aucuparia</i>) – flowers and fruit for spring and autumn interest Whitebeam (<i>Sorbus aria</i>) – flowers and fruit for spring and autumn interest Wild cherry (<i>Prunus avium</i>) – flowers in spring and colourful fruit and leaves in autumn 	 Fruit bushes e.g. the native Raspberry (<i>Rubus idaeus</i>) and Blackberry (<i>Rubus fruticosus</i>). Also Currants and Gooseberries (<i>Ribes</i> spp.). Ling heather (<i>Calluna vulgaris</i>) - prefers acid/peaty soil conditions Bell heather (<i>Erica cinerea</i>) - prefers acid/peaty soil conditions Broom (<i>Cytisus scoparius</i>) terrific colour, blooming through April & May. Firethorn (<i>Pyracantha</i>)* - a very thorny climber, good for wall cover with creamy blossoms in summer and colourful berries in autumn. Different species have different coloured berries ranging from yellow through orange to scarlet red. Honeysuckle/Woodbine (<i>Lonicera periclymenum</i>) – a climber with beautifully scented flowers, particularly in the evening when they attract nectar-seeking moths. Dog rose (<i>Rosa canina</i>) – a climber with beautiful flowers in June and red rosehips in autumn. Elder (<i>Sambucus nigra</i>) – creamy flowers (most important ingredient in a very tasty cordial!) in June and black berries in autumn (only edible when cooked, great for jams and jellies) Spindle tree (<i>Euonymus europaeus</i>) – strikingly beautiful orange seeds carried in bright pink capsules called 'cardinals' hats' Blackthorn (<i>Prunus spinosa</i>) – featuring sloe berries in autumn Purging Buckthorn (<i>Rhamnus catharticus</i>) – an uncommon shrub – the favourite food plant of the Brimstone butterfly Alder-buckthorn (<i>Frangula alnus</i>) – a rare native also favoured by the Brimstone butterfly. Privet (<i>Ligustrum vulgare</i>) Guelder rose (<i>Viburnum opulus</i>) – beautiful flowers and berries. 		
	increasing and with differently.		

*indicates a species not native to Ireland but non-invasive and wildlife friendly.

Selecting Plants

Point of Note	Reason
Use native plants including wildflowers where possible	 Native wildlife has adapted alongside these species and so they will typically support more wildlife than exotic species It conserves our local flora
For native species; only use Irish provenance stock	 They are better suited to the Irish climate It helps conserve local genetics Minimise the risk of importing new pests and diseases. Supports local Irish growers

Invasive Alien Species

Invasive Alien Species (IAS) are plants or animals that were introduced and are causing problems for native biodiversity. It is important that we can recognise the main IAS and take appropriate steps to control them:

- Avoid using IAS in new planting schemes and where possible remove existing ones. Encourage other local groups, landowners and the local authority to do the same.
- Raise awareness of IAS by delivering talks and posting on social media about them and the problems they cause.
- Carry out IAS surveys and submit records to the National Biodiversity Data Centre and the local authority.

Species	Problem(s)
Some of the Common Terrest	rial Plant IAS
Himalayan Balsam (<i>Impatiens</i> glandulifera)	Can dominate riverbanks and outcompete native flora
Japanese knotweed (Fallopia	Can dominate riverbanks and outcompete native flora
japonica)	Can negatively impact built structures
Giant Hogweed (Heracleum	 Can dominate riverbanks and outcompete native flora
mantegazzianum)	Can cause serious skin burns to humans
Giant Rhubarb (<i>Gunnera tinctoria</i>)	Can dominate riverbanks and outcompete native flora
Monbretia (<i>Crocosmia</i> spp.)	 Can dominate grassy areas and outcompete native ground flora
Spanish Bluebell (<i>Hyacinthoides</i> hispanica and hybrids)	They hybridize with native Bluebells
Cherry laurel (Prunus laurocerasus)	Can take over woodland and prevent native ground flora & saplings from growing.
Rhododendron ponticum	Can take over woodland and prevent native ground flora & saplings from growing.
Pheasant Berry (<i>Leycesteria</i> Formosa)	 Can take over native woodland and prevent native ground flora & saplings from growing.
Some of the Common Aquatic	Plant IAS
Floating pennywort (Hydrocotyle ranunculoides)	 Can grow up to 20cm per day and may quickly dominate a waterbody. Forms thick mats which can look like land & so be a danger to people & livestock Impedes water flow and chokes waterways which can make it difficult for boats and angling and can increase the risk of flooding. Poses a threat to plants and fish by blocking out light and impeding access to fish feeding and resting spaces.
Curly Leaved Waterweed (Lagarosiphon major)	 Capable of forming very dense infestations in suitable habitats & occupying the full water column in waters up to 6m deep with significant impacts on native wildlife. Serious threat to tourism, angling, boating & other recreational pursuits as well as conservation goals.
Parrot's feather (Myriophyllum	Can produce a thick raft of vegetation.
aquaticum, Myriophyllum	A fragment as small as 5mm can re-grow.
brasiliense, Myriophyllum proserpinacoides)	Poses a threat to plants & fish by blocking out light & reducing oxygen levels.Can choke waterways so increasing the risk of flooding.
New Zealand pigmyweed (Crassula helmsii)	 Can regenerate from tiny fragments & therefore easily takes over new areas. Forms very dense mats which overgrow native plants and reduces light levels.
Water primrose (Ludwigia	Currently only recorded from one site in Ireland.
grandiflora)	Grows into a thick carpet which can out-grow native species and clog waterways.
Water fern (Azolla filiculoides)	Produces a thick mat of floating vegetation.
-	Danger can lie when people and livestock attempt to walk on it.
	• The plants are so small, at no bigger than 2.5cm, that it can easily be transported on other plants as a contaminant.
	Reduces oxygen levels in the water.

Equipment Checklist

The following is a list of some useful equipment to help manage your wild habitat and carry out Citizen Science work. Please make sure that any tools or machinery are only operated by suitably trained persons, that they are kept in good repair, all necessary health and safety precautions are followed, and that they are fully insured. The same applies to any contractors hired to undertake works on your behalf. Please note that due to Covid 19 it is worth considering any other special health measures and equipment that may need to be taken when carrying out community work.

Equipment	Description	Tick (√)
Wildflower Me	adows	
Polytunnel	It is useful to have at least one community polytunnel to grow wildflower plugs from locally harvested seed that can then planted out into local public meadows. It is ideally located in a secure place where dedicated person(s) responsible for managing the plugs can have access to it. Suitable venues include a community garden / allotment garden and in schools (where the pupils can grow some trays on as part of a school project). These can double up during the main growing season for fruit and vegetable growing.	
Meadow Cutting Tools / Machinery	 For larger meadows: consider using a local contractor with the right equipment. Where it's not practical to get a contractor then some of the following machinery / tools may be considered: Power scythe with hay rake and mini-baler or a buck rake (this could be purchased in partnership with other local groups or by Kildare County Council) Brush cutter Hand held scythe, hay forks and rakes 	
Seed Harvesting	There are a few ways of harvesting your own wildflower seed. For most, it may be simply harvesting seed by hand, in which case you will need something to put it into e.g. a paper yogurt cup or cotton pillow sack are ideal. To collect certain seed such as Yellow Rattle seed on a larger scale it would be worth purchasing or hiring a leaf vacuum.	
Seed Storage	To dry the collected wildflower seed you can simply spread it out in cardboard box(es). If the seed is fully dry when collected it can also be stored in breathable pillow cases / sacks in a cool dry room. Do not store in plastic bags or containers as the seeds may sweat and spoil.	
Everyday Habit	at Management	
Hand Tools	It is useful to have a stock of general tools available for carrying out community volunteer days such as tree planting, basic invasive species control of selected species, etc. You can always ask volunteers to bring their own but it is useful to have some spares. These will include: spades, loppers, saws, rakes, wheelbarrows, buckets, lump hammer, mattock, etc.	
Hand Held Power Tools	Similar to the hand tools above, having some hand-held power tools for the group may be useful. A cordless drill is probably the most important of these. Other power tools may be available either privately from members / volunteers or through rental hire as needed.	
Safety Equipment	It is very important that all volunteers have the necessary protective clothing for the jobs being carried out. Some of the basic equipment worth having a supply of include Hi-Viz vests, ear muffs, gloves, dust masks, visors and safety goggles.	
Citizen Science	& Community Events	
Identification resources	There are identification books for all the common species groups and habitats. The National Biodiversity Data Centre also has swatches available from their online shop.	
Bats	Consider having a few bat detectors (and torches!) for bat events, as most people may not have one. The Magneta Bat5 is a good starter model.	
River Sampling	River sampling events are great for families and children. For these you'll need some trays or buckets, charts and fishing nets.	
Butterfly and Bumblebee Events	Pollinator workshops and events are always popular to run during the summer. They are even better when there is a field element to it and it is useful to have a few butterfly nets and some potting jars to help identify specimens.	
Moth Identification	Another really great Citizen Science project is the identification of moths. It is useful for the community to have (or have access to) a few moth light traps with suitable batteries and chargers and the identification guide books (both for micro and macro moths).	
Bird Identification	For bird identification events it can be useful to have a few spare pairs of binoculars (although it is normal to ask people to bring their own).	

Examples of Wildflower Meadow Maintenance Equipment



Examples of Equipment for Citizen Science and Community Events



Did you know: The National Biodiversity Data Centre has taken in over 650,000 species sightings as of November 2020

Mood Board





Encourage people to use them by mowing paths and installing seating and breakout points.



They are great for natural play and add interest to otherwise dull mown grasslands.



They can be used in a range of different settings to deliver multiple economic, social & environmental benefits.



They are a part of our cultural heritage and landscape and can be used to encourage tourism.

Pollinator Beds



Use native wildflowers in mixes where possible as they have added benefits for wildlife and they are every bit as attractive as non-native species.



Perennial pollinator-friendly plants add visual interest, reduce annual work and costs, and are great for wildlife.



Natural play uses natural features to create play opportunities.



Natural features such as earth banks and planting make great play features and can be used in combination with slides, etc.





They can be much more cost effective to install and maintain and are often much more interesting.



Natural habitats such as meadows and woodlands are great natural playgrounds.



Forest gardening is a way of managing woodlands for productive uses such as wild food and timber products. Each layer of the woodland is managed for this including the canopy, shrub and ground floor. They have been developed in a wide range of settings including private gardens, schools, public green spaces, residential spaces (such as above in Manchester, England), etc.



Edible hedges are a form of linear woodland which uses a wide range of berry and nut species to create a hedge.



Bioswales can be used in urban areas to manage and treat rainwater runoff from roads, car parks and other hard surfaces. They allow the water to drain slowly into the ground. Vegetation helps treat the water and add biodiversity value & visual interest.



Green roofs, even on small canopies such as above, deliver a wide variety of environmental benefits such as clean air, retain and improve water quality, have air cooling effects add visual interest and are great for biodiversity.







This bioswale, in an urban park setting, is allowed to fill up during heavy rain water events and drain slowly after. It has become an amenity within the park and has significantly increased the amount of biodiversity within the park. Residential and public green spaces should be designed to deliver multiple benefits like this park achieves.

Green walls can soften grey urban spaces and deliver a wide range of other benefits such as sequester carbon, reduce the urban heat island effect, increase biodiversity, etc.



In a lot of cases green walls can simply be created by planting climbers such as native ivy (*Hedera helix*) on bare walls – they are particularly good to cover up dull block work walls (photo above shows a newly planted wall in Portlaoise).

Section 5: Results of Questionnaire

Did you know: 5 native butterfly species rely on the common nettle as their larval foodplant

The purpose of the questionnaire was to gather information from the ten communities on biodiversityrelated issues relevant to them and their local area. It gathers information about the importance of biodiversity in their everyday lives, local sites or features of biodiversity value, preferences for events going forward, and their willingness to get involved in delivering actions such as those set out in this plan.

It was delivered as an online survey using Google Forms during the training period from September to November 2020. All participants were invited to complete the questionnaire as part of the training. Forty-five people responded to the questionnaire and the results are explained below.

Question 1: How important is the natural environment to your everyday life?

All 45 participants from across the ten communities answered this question. Options were provided on a scale of 1 to 5, with 5 being 'very important' and 1 being 'not important'.

There were thirty-five respondents who gave it a rating of 5, nine gave it a rating of 4 and one gave it a rating of 3.

Conclusion: Overall the natural environment is very important in the everyday lives of the people who responded to this questionnaire. This would suggest that it is important that we conserve biodiversity in local communities and there will be an appetite amongst them to see actions carried out that will do this.

Question 2: List 3 ways that you think nature and biodiversity can deliver benefits for your community or site of interest (Allenwood Responses Only).

The responses listed a range of different ecosystem services that benefit the village. The most common benefit listed was the natural beauty that nature provides us in our communities and the benefits that habitat creation has for boosting local species of wildlife such as birds and pollinators. The responses also recognised the benefits for our mental health and for helping to tackle climate change.

Question 3: List your top 3 biodiversity hot spots in your locality (Allenwood Responses Only).

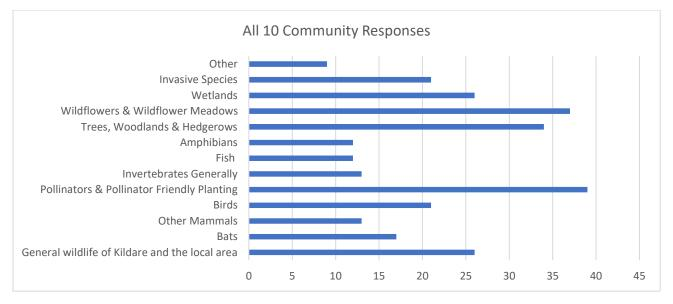
The responses highlight a range of sites both in the village and in the surrounding landscape that are seen as important for biodiversity. The biodiversity hotspots that were mentioned by most Allenwood respondents were the bogs and the canal. Private gardens were also recognised as being an important part of the biodiversity infrastructure of the village. Potential meadows discussed during the training session were also mentioned as being potential hotspots if created.

Question 4: Would you like to get involved in helping biodiversity in your local area? (Allenwood Responses Only).

All respondents stated that they would be interested in getting involved in helping biodiversity in Allenwood. The main area of interest was the development of wildflower meadows in the village, with the residential estates identified as one key area for doing this.

Question 5: To raise awareness of local biodiversity, which of the following would you like to be covered through community training events such as evening talks, webinars, walks, etc. (responses for 10 groups)

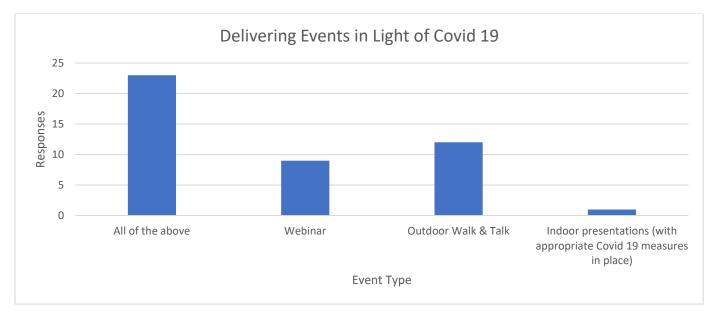
Events related to pollinators and pollinator-friendly planting, wildflowers and wildflower meadows, and trees, woodlands and hedgerows were the most popular responses with each of these receiving over 30 mentions each. Events about general wildlife of Kildare, invasive species, birds and wetlands were also popular with each receiving over 20 mentions each. The full list of responses is shown below.



There were no 'other' suggestions from the respondents from Allenwood.

Question 6: Covid 19 has changed how talks / workshops / presentations are delivered, at least in the short term, with webinars becoming more widely used. Which of the following would be your preferred format for community biodiversity events during this period?

The majority of the responses were for a mix of different event types, with each obviously taking appropriate measures in relation to Covid 19. Of the singular event types, outdoor walks and talks were the most favoured, followed by webinars.



Responses shown: All 10 communities

This Biodiversity Action Plan was produced as part of the Kildare Community Biodiversity Project. This project was jointly managed by County Kildare LEADER Partnership CLG and Kildare County Council.

The Kildare Community Biodiversity Project was funded under the LEADER Programme 2014-2020.







The European Agricultural Fund for Rural Development: Europe investing in rural areas







LEADER is funded by the Irish Government through the Department of Rural and Community Development

Produced by:

Green Pine Consultants

Bridge Street Centre, Portlaoise, Co. Laois. (M) +353 (0)87 7829477 (E) greenpineconsultants@gmail.com

(W) www.greenpineconsultants.com



The Cross of Newtown, Ballyroan, Co. Laois.

(M) +353 (0)87 2238262 (E) <u>flmacgowan@gmail.com</u> (Instagram) macgowan_ecology